

User's Manual





Dear Parent:

Ever notice the look on your baby's face when they learn something new through their own discovery? These self-accomplished moments are a parent's greatest reward. To help fulfill them, **VTech**® created the **Infant Learning** series of toys.

These unique interactive learning toys directly respond to what children do naturally – play! Using innovative technology, these toys react to baby's interactions, making each play experience fun and unique as they learn age-appropriate concepts like first words, numbers, shapes, colors and music. More importantly, VTech®'s Infant Learning toys develop baby's mental and physical abilities by inspiring, engaging and teaching.

At VTech®, we know that a child has the ability to do great things. That's why all of our electronic learning products are uniquely designed to develop a child's mind and allow them to learn to the best of their ability. We thank you for trusting VTech® with the important job of helping your child learn and grow!

Sincerely,

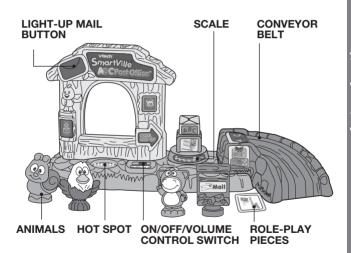
Your Friends at VTech®

To learn more about Infant Learning and other VTech® toys, visit www.vtechkids.com

INTRODUCTION

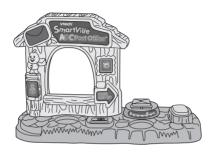
Thank you for purchasing the VTech® SmartVille™ ABC Post Office™ learning toy!

The SmartVille™ ABC Post Office™ gives your child a first-class learning experience, teaching lessons in colors, animals, sizes, letters and more! Weigh, send and stamp packages and send them along the conveyor belt. There's always a special delivery at the SmartVille™ ABC Post Office™!



INCLUDED IN THIS PACKAGE

One VTech® SmartVille™ ABC Post Office™



8 Smart Parts - including 3 animals and 5 role-play pieces

Animals



Snail



Horse



Eagle

Role-Play Pieces



Letter



Big package



Small package



Mailbox



Conveyor belt

One instruction manual

WARNING: All packing materials, such as tape, plastic sheets, wire ties and tags are not part of this toy, and should

be discarded for your child's safety.

GETTING STARTED

BATTERY INSTALLATION

- 1. Make sure the unit is turned OFF.
- Locate the battery cover on the back of the unit. Use a coin or a screwdriver to loosen the screw.
- 3. Install 2 new 'AA' (UM-3/LR6) batteries following the diagram inside the battery box. (The use of new alkaline batteries is recommended for maximum performance.)
- Replace the battery cover and tighten the screw to secure the battery cover.

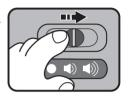
BATTERY NOTICE

- Install batteries correctly observing the polarity (+, -) signs to avoid leakage.
- Do not mix old and new batteries
- Do not mix batteries of different types: alkaline, standard (carbonzinc) or rechargeable (nickel-cadmium).
- Remove the batteries from the equipment when the unit will not be used for an extended period of time
- Always remove exhausted batteries from the equipment.
- · Do not dispose of batteries in fire.
- Do not attempt to recharge ordinary batteries.
- The supply terminals are not to be short-circuited.
- Only batteries of the same and equivalent type as recommended are to be used.



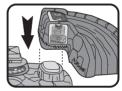
WE DO NOT RECOMMEND THE USE OF RECHARGEABLE BATTERIES.

PRODUCT FEATURES



2 CONVEYOR BELT

Attach the conveyor belt by sliding it over the button on the far right side of the product.



3. AUTOMATIC SHUT-OFF

To preserve battery life, the VTech® SmartVille™ ABC Post Office™ learning toy will automatically power-down after one minute without input. The unit can be turned on again by pressing any button.

ACTIVITIES

 Slide the on/off/volume control switch to turn the unit on. You will hear a song, an inviting phrase and a random melody. The light will flash with the sound.



Press the **light-up mail button** to hear fun phrases and a melody. The light will flash with the sound.



 Slide a package or an animal over the conveyor belt button to hear a phrase or a short song. The light will flash with the sound.



 Stack or nest the packages on the scale to hear the size of the package identified. The light will flash with the sound.



 Insert an animal or the mailbox into the hot spot or press the hot spot with or without an animal or the mailbox to hear a variety of phrases, sounds or melodies. The light will flash with the sound.



MELODY LIST

- 1. The Alphabet Song
- 2. If You're Happy and You Know It
- 3. Yankee Doodle
- 4. The Wheels on the Bus
- 5. You Are My Sunshine

SUNG SONG LYRICS (to the tune of The Alphabet Song)

A-B-C-D-E-F-G

Won't you sing some letters with me?

CARE & MAINTENANCE

- 1. Keep the unit clean by wiping it with a slightly damp cloth.
- Keep the unit out of direct sunlight and away from any direct heat source.
- Remove the batteries when the unit is not in use for an extended period of time.
- Do not drop the unit on hard surfaces and do not expose the unit to moisture or water

TROUBLESHOOTING

If for some reason the program/activity stops working or malfunctions, please follow these steps:

- 1. Please turn the unit **OFF**.
- 2. Interrupt the power supply by removing the batteries.
- 3. Let the unit stand for a few minutes, then replace the batteries.
- 4. Turn the unit ON. The unit should now be ready to play again.

If the product still does not work, replace with a new set of batteries.

If the problem persists, please call our Consumer Services Department at 1-800-521-2010 in the U.S. or 1-877-352-8697 in Canada, and a service representative will be happy to help you.

For information on this product warranty, please call **VTech**[®] at 1-800-521-2010 in the U.S. or 1-877-352-8697 in Canada.

IMPORTANT NOTE:

Creating and developing **Infant Learning** products is accompanied by a responsibility that we at **VTech*** take very seriously. We make every effort to ensure the accuracy of the information, which forms the value of our products. However, errors sometimes can occur. It is important for you to know that we stand behind our products and encourage you to call our Consumer Services Department at 1-800-521-2010 in the U.S. or 1-877-352-8697 in Canada, with any problems and/or suggestions that you might have. A service representative will be happy to help you.

Note:

This equipment has been tested and found to comply with the limits for a Class B digital device, pursuant to Part 15 of the FCC Rules. These limits are designed to provide reasonable protection against harmful interference in a residential installation. This equipment generates, uses and can radiate radio frequency energy and, if not installed and used in accordance with the instructions, may cause harmful interference to radio communications. However, there is no guarantee that interference will not occur in a particular installation. If this equipment does cause harmful interference to radio or television reception, which can be determined by turning the equipment off and on, the user is encouraged to try to correct the interference by one or more of the following measures:

- · Reorient or relocate the receiving antenna
- Increase the separation between the equipment and receiver
- Connect the equipment into an outlet on a circuit different from that to which the receiver is connected
- Consult the dealer or an experienced radio/TV technician for help

THIS DEVICE COMPLIES WITH PART 15 OF THE FCC RULES. OPERATION IS SUBJECT TO THE FOLLOWING TWO CONDITIONS: (1) THIS DEVICE MAY NOT CAUSE HARMFUL INTERFERENCE, AND (2) THIS DEVICE MUST ACCEPT ANY INTERFERENCE RECEIVED, INCLUDING INTERFERENCE THAT MAY CAUSE UNDESIRED OPERATION.

THIS CLASS B DIGITAL APPARATUS COMPLIES WITH CANADIAN ICES-003.

CET APPAREIL NUMÉRIQUE DE LA CLASSE B EST CONFORME À LA NORME NMB-003 DU CANADA.

Caution: Changes or modifications not expressly approved by the party responsible for compliance could void the user's authority to operate the equipment.



Every SmartVille™ play set features talking, teaching Smart Parts!











